

Kansas City's High End Retail, Restaurant, Hotel, Office, and Entertainment District - World Famous Since 1922





# 2,953 SF RETAIL/RESTAURANT 1ST FLOOR SPACE FOR LEASE

#### DEMOGRAPHICS

	1 mile	3 miles	5 miles
Estimated Population	19,987	117,434	272,556
Avg. Household Income	\$100,651	\$102,298	\$86,246

- 2,953 SF Retail Space (1st Floor) | 5,321 SF (2nd Floor) &
   2,300 SF (P2 Level) Office Spaces Available
- One of Kansas City's best retail locations
- Join over 150 exciting national, regional, and local retailers
- Major building signage available
- Possible roof expansion for retail, fitness, or hotel



For More Information Contact: Exclusive Agents

DAVID BLOCK | 816.412.7400 | dblock@blockandco.com

ALEX BLOCK | 816.412.7373 | ablock@blockandco.com

MAX KOSOGLAD | 816.412.7363 | mkosoglad@blockandco.com





Kansas City's High End Retail, Restaurant, Hotel, Office, and Entertainment District - World Famous Since 1922

#### **PHOTOS**



























Kansas City's High End Retail, Restaurant, Hotel, Office, and Entertainment District - World Famous Since 1922

#### **EXTERIOR PHOTOS**
















Kansas City's High End Retail, Restaurant, Hotel, Office, and Entertainment District - World Famous Since 1922

#### **AERIAL PHOTOS**



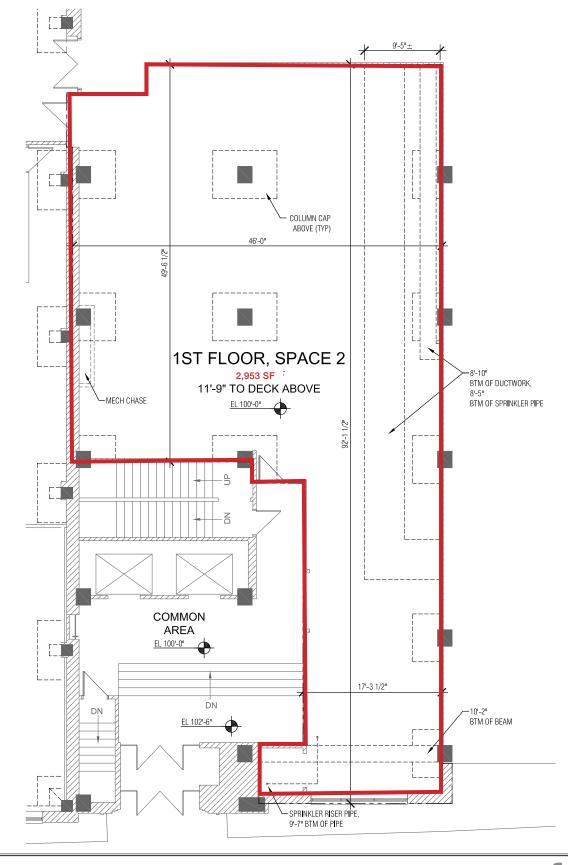






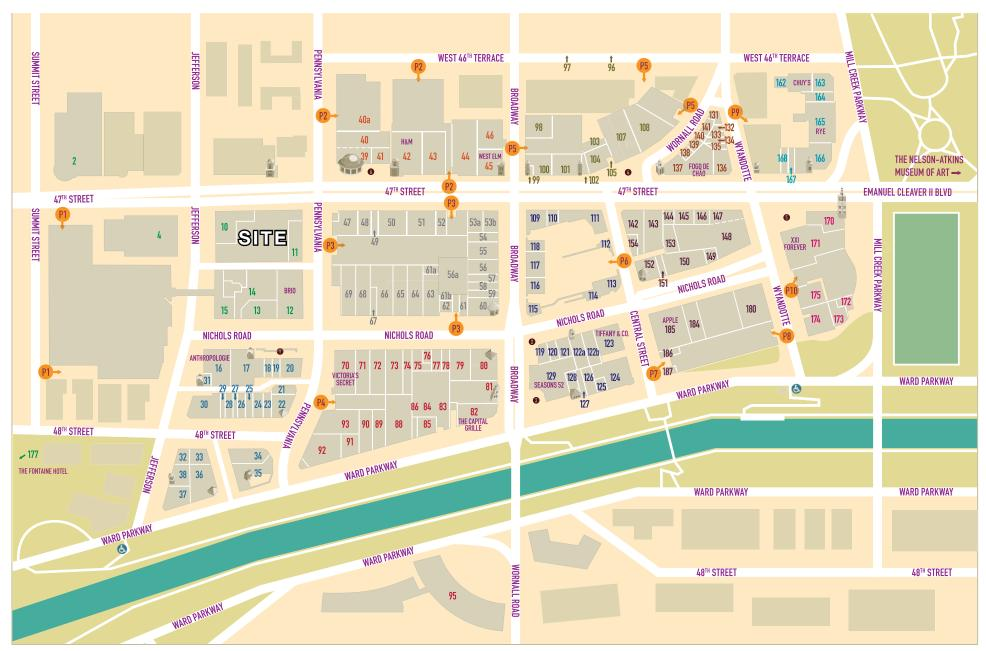
Kansas City's High End Retail, Restaurant, Hotel, Office, and Entertainment District - World Famous Since 1922

## RETAIL/RESTAURANT SPACE PLAN (1ST FLOOR)









NEW TO THE PLAZA		ACCESSORIES / OPTICAL / LUGGAGE		23 Three Dog Bakery •	753-3647	40 McCormick & Schmick's Seafood ×	531-6800	134 Plaza Hair Design •×	753-293
				123 Tiffany & Co. ≍	531-7676	90 The Melting Pot ×	931-MELT	133 Plaza Nails 🗪	701-66
27 Bambou Salons •	561-1302	146 Brighton Collectibles ≥	531-8138	56 T-Mobile •	521-6300	22 O'Dowd's Gastrobar 👁 🗷	561-2700	143 Rally House — East ⊙	384-05
154 Bruu Café ⊙ ×	239-3249	100 Coach	561-1771	45 west elm ×	960-3765	166 P.F. Chang's China Bistro ×	931-9988	91 Rally House - West •	756-54
109 EB & Co. ●	214-6223	109 EB & CO. ♥	214-6223	10010111111	, , , , , , , , , , , , , , , , , , , ,	116 Potbelly Sandwich Shop	332-4953	131 Renner's Boots, Shoes & Repair •×	561-07
63 Kindred Shops •	492-7287	120 kate spade new york 🗶	756-5244	HOME / ART / ANTIQUES		165 Rve •	541-3382	148 RE: Emporium ●	913-274-83
115 Matches Boutique • ×	255-3159	119 Michael Kors ×	531-2038	16 Anthropologie	531-4429	129 Seasons 52 ×	531-0052	128 Ricca Sposa Bridal •×	913-709-46
102 Messenger − 47th Street •	326-8644	26 Milan Optique ⊙×	569-2700	107 Made in KC Marketplace ●	718-0806	142 Shake Shack	807-4030	165 Rye <b>⊙</b>	541-33
31 Messenger − Jefferson •	437-8445	74 Sunglass Hut	531-4340	148 RE: Emporium •	913-274-8321	92 True Food Kitchen ×	931-4947	141 Salon Sophia •×	756-00
151 Nickel & Suede •	499-8811	57 Tumi ≍	753-4306	79 Soft Surroundings ×	756-5040	30 Zócalo Mexican Cuisine •×	756-5555	20 Terrasi Living & Scandia Home •×	753-41
143 Rally House — East ⊙	384-0581	122b Warby Parker ×	298-0660	20 Terrasi Living & Scandia Home •×	753-4144	20 Zucato Mexicali Guisille	730-3333	23 Three Dog Bakery •	753-36
124 Sterling Bank (ATM) ×	627-6600	SHOES		13 Urban Outfitters ×	753-8500	SPECIALTY FOOD & WINE		150 TIVOL •	531-58
WOLLENG ARRADEL ALGOROGOPIES				45 west elm ×	960-3765	167 Auntie Anne's / Cinnabon	216-1087	56 T-Mobile	521-63
WOMEN'S APPAREL / ACCESSORIES		59 Aldo	531-4790	45 West elm ×	960-3765	44 Barnes and Noble Café	753-1313		753-73
66 Altar'd State	865-6100	39 Banana Republic	753-1157	JEWELRY		24 The Better Cheddar •	561-8204	112 Topsy's Popcorn Shoppe •	531-55
16 Anthropologie	531-4429	146 Brighton Collectibles ×	531-8138			154 Bruu Café ⊙ ×	239-3249	32 Vinca Fine Jewelry 🗪	
51 Athleta	753-7557	120 kate spade new york ≭	756-5244	109 EB & CO. ●	214-6223	168 Cold Stone Creamery	531-8200	30 Zócalo Mexican Cuisine •×	756-55
117 Chico's	931-3777	119 Michael Kors ×	531-2038	61 Kendra Scott	448-8323	138 Cupcake A La Mode ●	960-1911	HOTELS	
77 Eileen Fisher ×	531-5566	50 Moosejaw	832-4493	151 Nickel & Suede •	499-8811	49 IT'SUGAR ×	759-8666	177 The Francisco Heatel and	
145 Evereve	569-2253	131 Renner's Boots, Shoes & Repair 🔾 🗙	561-0740	123 Tiffany & Co. ×	531-7676			177 The Fontaine Hotel × 901 West 48th St.	753-88
58 Francesca's Collections	531-5141	48 Vans	531-2058	150 TIVOL •	531-5800	107 Made in KC Marketplace •	718-0806	701 11000 40011 00.	700 0
67 Free People ×	531-2669			32 Vinca Fine Jewelry ⊙×	531-5591	102 Messenger – 47th Street ●	326-8644	95 The InterContinental Hotel ×	
120 kate spade new york ×	756-5244	CHILDREN'S APPAREL		PERSONAL / PROFESSIONAL SERVICES		31 Messenger — Jefferson ●	437-8445	401 Ward Parkway	756-15
63 Kindred Shops •	492-7287	53a Charlie Hustle ⊙×	541-4387			113 Starbucks	753-4246	97 Residence Inn by Marriott	
122a Madewell	756-5365	42 H&M	960-1030	21 Amazing Lash Studio	338-0340	112 Topsy's Popcorn Shoppe •	753-7373	46th Terr. & Broadway	753-00
115 Matches Boutique • ×	255-3159	17 J.Crew Crewcuts	753-9744	27 Bambou Salons •	561-1302	FINANCIAL INSTITUTIONS		2 Sheraton Suites	
119 Michael Kors ×	531-2038	43 Old Navy	931-4439	88 Beauty Brands •	753-8822		741 7040	770 West 47th St.	931-44
151 Nickel & Suede •	499-8811	143 Rally House — East ⊙	384-0581	29 Brow Threading ⊙×	913-492-4060	47 Bank of America (ATM)	714-7010		
	913-709-4615	91 Rally House - West •	756-5409	175 CorePower Yoga	897-0678	61a Country Club Bank (ATM) & Drive-thru	931-4060	COURTYARDS	
128 Ricca Sposa Bridal ×	756-5040	53b vineyard vines ×	800-5128	84 Country Club Carwash ⊙×	365-2641	124 Sterling Bank (ATM) ×	627-6600	1 Penguin 4 Neptune	
79 Soft Surroundings ×		171 XXI Forever	753-7473	61b Country Club Plaza Public Safety	753-7973	LOCAL		2 Mermaid 5 Chandler	
20 Terrasi Living & Scandia Home •×	753-4144	Will state of the	700 7470	62 Industrious ×	281-8605		040 007 4007	3 Pomona 6 Valencia	
70 Victoria's Secret	531-2650	GIFTS / SPECIALTY STORES		139 Larissa's Tailor Shop 🗪	753-1209	144 3DHQ ⊙ ×	913-204-1234	o rollolla vatelicia	
109 White House Black Market	960-0580		913-204-1234	163 Massage Envy	994-3689	27 Bambou Salons •	561-1302	PARKING	
MEN'S & WOMEN'S APPAREL / ACCESSORIES		144 3DHQ • ×		56a Mojo Cycling Studio ⊙×	561-1995	88 Beauty Brands •	239-3249		0
		185 Apple	448-9200	134 Plaza Hair Design 👁 🗙	753-2936	24 The Better Cheddar •	753-8822	, ,	Central Garage
39 Banana Republic	753-1157	44 Barnes & Noble Booksellers	753-1313	133 Plaza Nails •×	701-6616	154 Bruu Café ⊙ ×	561-8204	_	211 West Garage
53a Charlie Hustle 👁×	541-4387	72 Bath & Body Works	561-1613	131 Renner's Boots, Shoes & Repair •×	561-0740	53a Charlie Hustle ◆×	541-4387		211 East Garage
73 Express	753-7151	88 Beauty Brands •	753-8822	141 Salon Sophia •×	756-0024	111 Classic Cup Café 👁×	753-1840		reek Garage
42 H&M	960-1030	121 Casper ×	301-7431	56 T-Mobile	521-6300	138 Cupcake A La Mode ●	960-1911	Balcony Garage Giralda	a Garage
68 Indochino ×	855-334-0788	85 Diebel's Sportsmens Gallery •	931-2988	4 Unity Temple	561-4466	149 Cupcakin Bakery ⊙≍	813-4880		
17 J.Crew	753-9744	55 Hallmark Gold Crown •	931-4555	186 The UPS Store	561-7411	85 Diebel's Sportsmens Gallery •	931-2988	MISCELLANEOUS	
118 J.McLaughlin ×	960-3754	68 Indochino ×	855-334-0788		298-0660	109 EB & Co. ●	214-6223	Brush Creek Handicapped Access	
54 Lucky Brand Jeans ×	753-5823	49 IT'SUGAR ×	759-8666	122b Warby Parker ×	270-0000	174 Fiorella's Jack Stack Barbecue •	531-7427	<ul> <li>Kansas City Original</li> </ul>	
80 lululemon	531-2894	120 kate spade new york ×	756-5244	RESTAURANTS		35 Gram & Dun ⊙×	389-2900	× Exclusive to the Plaza	
184 Marine Layer ×	569-0276	80 lululemon	531-2894	12 BRIO Italian Mediterranean ×	561-5888	36 The Granfalloon Restaurant & Bar •×	753-7850		
50 Moosejaw	832-4493	107 Made in KC Marketplace •	718-0806		931-6548	55 Hallmark Gold Crown •	931-4555	All area codes are (816) unless noted otherwis	ie.
43 The North Face ×	931-4439	50 Moosejaw	832-4493	105 Buca di Beppo ×		63 Kindred Shops •	492-7287		
104 Old Navy	756-0300	151 Nickel & Suede •	499-8811	82 The Capital Grille ×	531-8345	139 Larissa's Tailor Shop •×	753-1209		
1/2 Delle Herre Feet 6	00/ 0001		777 0011	170 The Cheesecake Factory	960-1919	107 Lai 155a 5 Taitui Jiluh 🗸 🗸	730-1207		

115 Matches Boutique • ×

107 Made in KC Marketplace •

102 Messenger - 47th Street •

31 Messenger – Jefferson •

56a Mojo Cycling Studio ⊙×

22 O'Dowd's Gastrobar 🗢 🗷

26 Milan Optique 👁 🗙

151 Nickel & Suede •

931-2783

753-1840

531-1500

531-7427

931-7700

389-2900

753-7850

931-5888

718-0806

255-3159

326-8644

437-8445

569-2700

561-1995

499-8811

561-2700

756-0300

753-2777

384-0581

756-5409

753-5996

753-4144

913-274-8321

913-709-4615

143 Rally House — East •

91 Rally House - West •

101 Tommy Bahama 💌

13 Urban Outfitters ×

53b vineyard vines ×

171 XXI Forever

152 UNTUCKit ×

48 Vans

384-0581

756-5409

531-8688

216-1455

753-8500

531-2058

800-5128

753-7473

104 The North Face ×

143 Rally House — East •

91 Rally House - West •

128 Ricca Sposa Bridal ×

20 Terrasi Living & Scandia Home 🗪

148 RE: Emporium •

64 Sephora

33 Paper Source

111 Classic Cup Café 👁 🛪

137 Fogo de Chão 🕱

35 Gram & Dun ⊙×

89 Kona Grill ×

46 Cooper's Hawk Winery & Restaurant ×

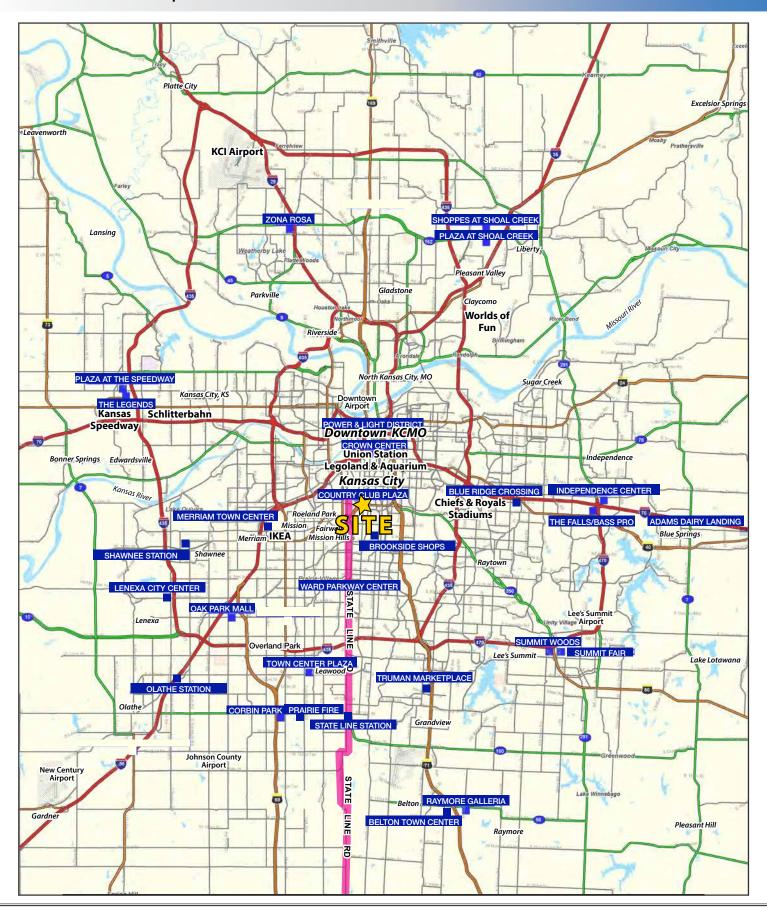
36 The Granfalloon Restaurant & Bar ⊙×

174 Fiorella's Jack Stack Barbecue •

**162** Chuy's ×

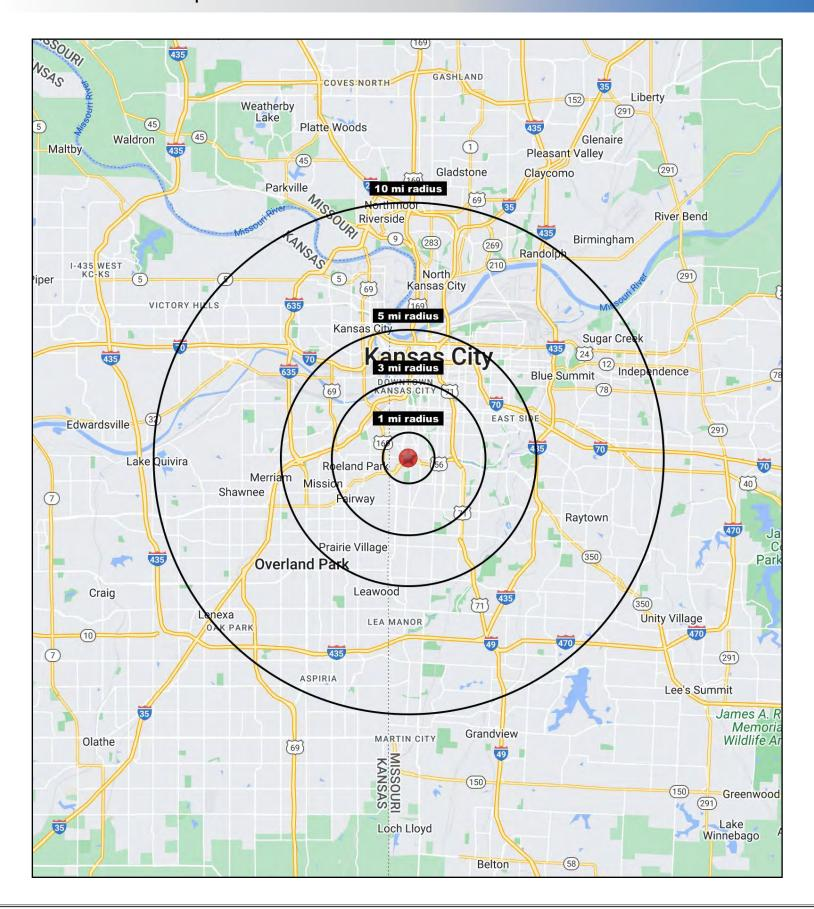


Kansas City's High End Retail, Restaurant, Hotel, Office, and Entertainment District - World Famous Since 1922





Kansas City's High End Retail, Restaurant, Hotel, Office, and Entertainment District - World Famous Since 1922







Kansas City's High End Retail, Restaurant, Hotel, Office, and Entertainment District - World Famous Since 1922

605 W. 47th Street	1 mi	3 mi	5 mi	10 mi
Kansas City, MO 64112	radius	radius	radius	radius
Population				
2022 Estimated Population	19,987	117,434	272,556	765,083
2027 Projected Population	20,226	119,885	278,388	781,018
2020 Census Population	20,003	117,426	269,929	760,180
2010 Census Population	18,289	111,166	256,458	730,964
Projected Annual Growth 2022 to 2027	0.2%	0.4%	0.4%	0.4%
Historical Annual Growth 2010 to 2022	0.8%	0.5%	0.5%	0.4%
2022 Median Age	35.6	36.6	36.1	37.8
Households				
2022 Estimated Households	11,734	55,253	123,298	329,003
2027 Projected Households	11,754	56,057	125,327	336,081
2020 Census Households	11,670	54,984	122,466	325,858
2010 Census Households	10,739	51,710	113,780	308,346
Projected Annual Growth 2022 to 2027	-	0.3%	0.3%	0.4%
Historical Annual Growth 2010 to 2022	0.8%	0.6%	0.7%	0.6%
Race and Ethnicity				
2022 Estimated White	78.3%	62.5%	57.3%	60.5%
2022 Estimated Black or African American	8.6%	23.6%	26.3%	21.7%
2022 Estimated Asian or Pacific Islander	6.2%	4.0%	3.1%	3.6%
2022 Estimated American Indian or Native Alaskan	0.3%	0.4%	0.5%	0.5%
2022 Estimated Other Races	6.6%	9.6%	12.9%	13.7%
2022 Estimated Hispanic	6.9%	10.0%	14.3%	14.9%
Income				
2022 Estimated Average Household Income	\$100,651	\$102,298	\$86,246	\$83,449
2022 Estimated Median Household Income	\$71,503	\$70,461	\$65,599	\$65,856
2022 Estimated Per Capita Income	\$59,396	\$48,357	\$39,261	\$36,055
Education (Age 25+)				
2022 Estimated Elementary (Grade Level 0 to 8)	1.6%	2.6%	3.9%	4.1%
2022 Estimated Some High School (Grade Level 9 to 11)	2.7%	4.5%	5.6%	5.7%
2022 Estimated High School Graduate	9.3%	19.0%	22.0%	24.4%
2022 Estimated Some College	12.2%	16.3%	18.0%	20.3%
2022 Estimated Associates Degree Only	4.4%	5.1%	5.8%	7.2%
2022 Estimated Bachelors Degree Only	37.9%	29.7%	26.2%	23.6%
2022 Estimated Graduate Degree	32.0%	22.8%	18.5%	14.7%
Business				
2022 Estimated Total Businesses	2,089	6,347	14,418	34,605
2022 Estimated Total Employees	61,260	124,867	249,314	568,029
2022 Estimated Employee Population per Business	29.3	19.7	17.3	16.4
2022 Estimated Residential Population per Business	9.6	18.5	18.9	22.1

©2023, Sites USA, Chandler, Arizona, 480-491-1112 Demographic Source: Applied Geographic Solutions 11/2022, TIGER Geography - RS1





Kansas City's High End Retail, Restaurant, Hotel, Office, and Entertainment District - World Famous Since 1922

605 W. 47th Street 5 mi radius 10 mi radius 15 mi radius Kansas City, MO 64112 2020 Estimated Population 273,539 758,942 1,339,339 2025 Projected Population 288,401 789,412 1,389,395 POPULATION 2010 Census Population 731,100 256,888 1,261,842 2000 Census Population 278,377 764,295 1,206,735 0.7% 1.1% 0.8% Projected Annual Growth 2020 to 2025 0.5% Historical Annual Growth 2000 to 2020 2020 Median Age 36.0 37.6 37.8 2020 Estimated Households 328,449 559,063 125,688 HOUSEHOLDS 2025 Projected Households 133,351 344,924 584,159 2010 Census Households 113,953 308,463 516,607 2000 Census Households 120,207 320,205 490,638 1.2% 1.0% 0.9% Projected Annual Growth 2020 to 2025 0.2% 0.1% 0.7% Historical Annual Growth 2000 to 2020 54.1% 61.5% 69.1% 2020 Estimated White 32.4% 23.7% 17.7% 2020 Estimated Black or African American RACE AND ETHNICITY 3.8% 3.1% 4.3% 2020 Estimated Asian or Pacific Islander 0.6% 0.6% 0.5% 2020 Estimated American Indian or Native Alaskan 9.9% 10.5% 8.4% 2020 Estimated Other Races 14.1% 14.8% 11.5% 2020 Estimated Hispanic NCOME 2020 Estimated Average Household Income \$84,826 \$82,218 \$92,766 2020 Estimated Median Household Income \$65,174 \$64,156 \$74,416 2020 Estimated Per Capita Income \$39,181 \$35,712 \$38,817 4.0% 4.2% 3.2% 2020 Estimated Elementary (Grade Level 0 to 8) 6.9% 6.5% 5.1% 2020 Estimated Some High School (Grade Level 9 to 11) 25.6% 24.1% (AGE 25+) 22.8% 2020 Estimated High School Graduate 18.6% 20.8% 20.5% 2020 Estimated Some College 7.1% 7.5% 6.0% 2020 Estimated Associates Degree Only 24.9% 22.3% 24.6% 2020 Estimated Bachelors Degree Only 16.9% 13.6% 15.0% 2020 Estimated Graduate Degree 2020 Estimated Total Businesses 52,512 14,102 34,021 BUSINESS 2020 Estimated Total Employees 220,386 533,405 779,805 2020 Estimated Employee Population per Business 15.6 15.7 14.8 2020 Estimated Residential Population per Business 19.4 22.3 25.5

